

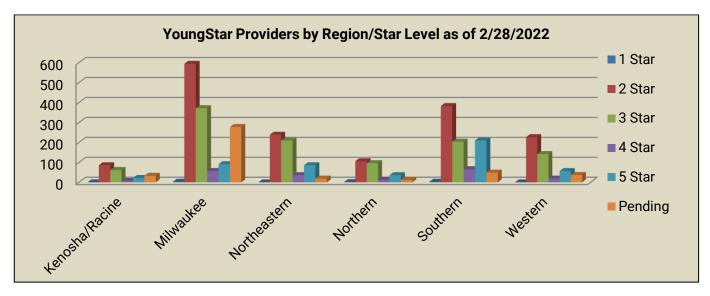
# Narrative of Monthly Report February 2022

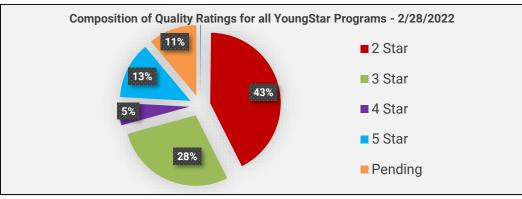
For the month of February, the following are notable YoungStar statistics.

#### **★** Participation and Rating Composition:

We currently have 3,856 programs participating in YoungStar. This is an increase of 22 programs as compared to January. The chart and graph below show the rating composition by region for the current month.

	1 Star	2 Star	3 Star	4 Star	5 Star	Pending	TOTAL
Kenosha/Racine	0	86	62	7	22	33	210
Milwaukee	3	594	372	57	91	278	1,395
Northeastern	0	239	210	36	86	19	590
Northern	1	106	96	13	36	12	264
Southern	3	383	204	66	210	49	915
Western	0	227	142	19	57	37	482
Total	7	1,635	1,086	198	502	428	3,856





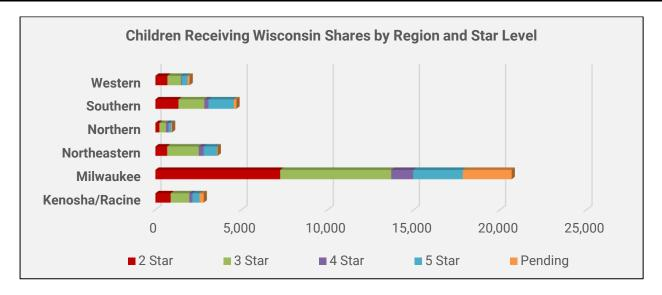
Data as of 2/28/2022

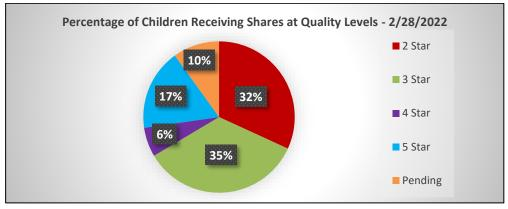


### **★** Rating and Wisconsin Shares Data

In February, the total number of programs currently rated was 3,428. There were an additional 428 programs with pending ratings. There were 2,819 programs with open Wisconsin Shares authorizations when the data was run for this report. There were 34,756 children receiving Wisconsin Shares as shown by region, age, and star level.

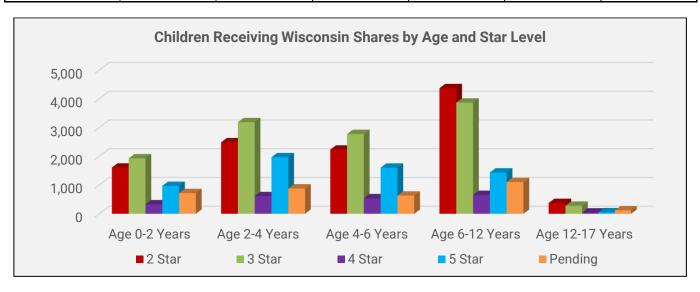
	2 Star	3 Star	4 Star	5 Star	Pending	Total
Kenosha/Racine	883	1,079	188	404	251	2,805
Milwaukee	7,240	6,446	1,273	2,880	2,837	20,676
Northeastern	681	1,835	281	777	42	3,616
Northern	229	387	148	163	41	968
Southern	1,338	1,498	242	1,470	157	4,705
Western	696	786	48	333	123	1,986
Total	11,067	12,031	2,180	6,027	3,451	34,756





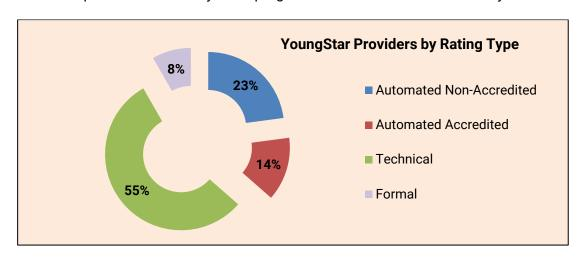


	2 Star	3 Star	4 Star	5 Star	Pending	Total
Age 0-2 Years	1,607	1,926	329	969	719	5,550
Age 2-4 Years	2,485	3,185	613	1,967	879	9,129
Age 4-6 Years	2,232	2,774	539	1,603	632	7,780
Age 6-12						
Years	4,368	3,867	656	1,436	1,102	11,429
Age 12-17						
Years	375	279	43	52	119	868
Total	11,067	12,031	2,180	6,027	3,451	34,756



# **Rating History and Composition:**

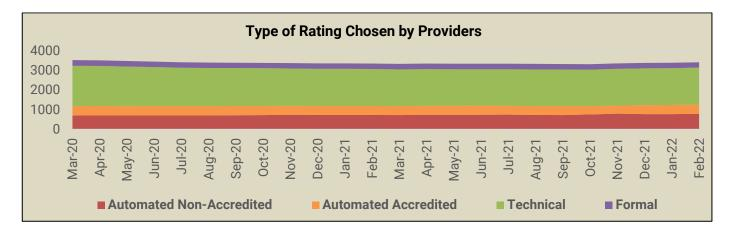
The composition of currently rated programs is shown below for February.



Data as of 2/28/2022



The graph below shows the movement in rating type chosen by providers over the past two years.



The graph below shows movement in rating levels for providers over the past year.

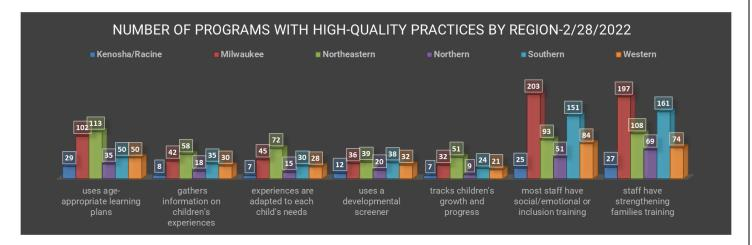




#### **High-Quality Practices:**

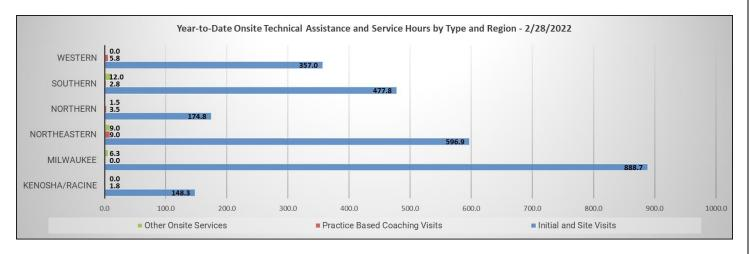
As part of the YoungStar evaluation process, programs can be evaluated for having key high-quality practices. The number of programs with high-quality practices is shown below by region.

2/28/2022	uses age- appropriate learning plans	gathers information on children's experiences	experiences are adapted to each child's needs	uses a developmental screener	tracks children's growth and progress	most staff have social/emotional or inclusion training	staff have strengthening families training
Kenosha/Racine	29	8	7	12	7	25	27
Milwaukee	102	42	45	36	32	203	197
Northeastern	113	58	72	39	51	93	108
Northern	35	18	15	20	9	51	69
Southern	50	35	30	38	24	151	161
Western	50	30	28	32	21	84	74
Total	379	191	197	177	144	607	636



#### **Onsite Services:**

YoungStar provides thousands of hours of onsite technical assistance and other services every year to help early care programs with quality improvement across the state. Onsite services include things like site visits, practice based coaching services, and formal rating verification visits. The number of hours provided year-to-date are shown in the chart below by type and region.

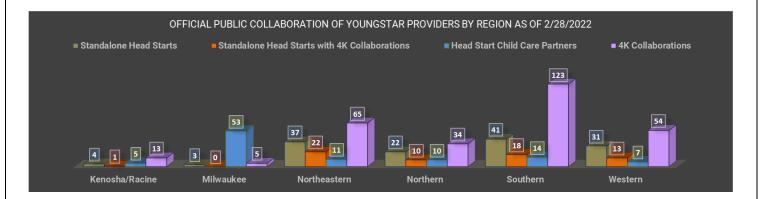


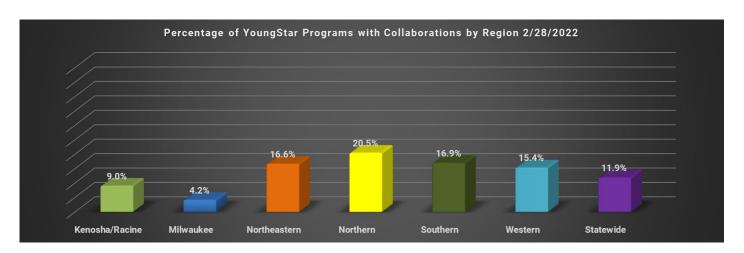
Data as of 2/28/2022



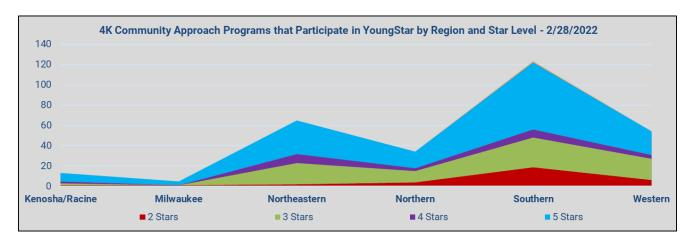
# YoungStar Data on Partnerships as of 2/28/2022:

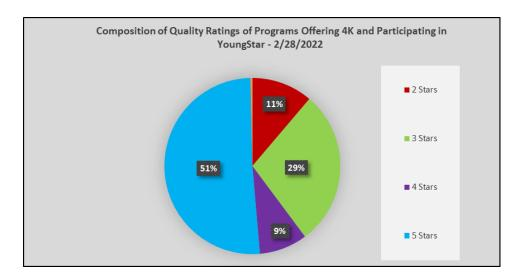
		Standalone Head			
	Standalone Head	Starts with 4K	Head Start Child		YoungStar
Region	Starts	Collaborations	Care Partners	4K Collaborations	Providers
Kenosha/Racine	4	1	5	13	210
Milwaukee	3	0	53	5	1395
Northeastern	37	22	11	65	590
Northern	22	10	10	34	264
Southern	41	18	14	123	915
Western	31	13	7	54	482
Total	138	64	100	294	3856











The Head Start/4K Child Care Collaboration information is based on returned surveys and all programs may not be included.

Please see <a href="https://dcf.wisconsin.gov/youngstar/program/impact">https://dcf.wisconsin.gov/youngstar/program/impact</a> for more details.