

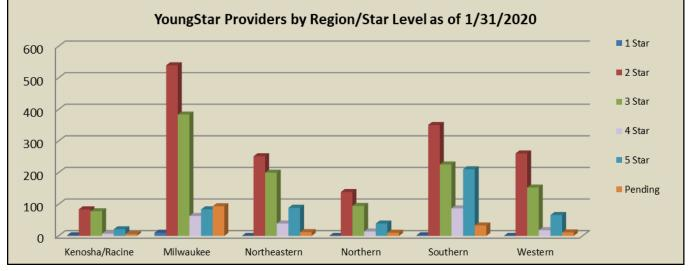
Narrative of Monthly Report January 2020

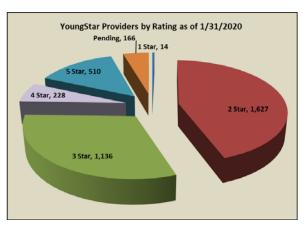
For the month of January, the following are notable YoungStar statistics.

★ Participation and Rating Composition:

We currently have 3,681 programs participating in YoungStar. This is a decrease of 17 programs as compared to December. The chart and graph below show the rating composition by region for the current month.

	1 Star	2 Star	3 Star	4 Star	5 Star	Pending	TOTAL
Kenosha/Racine	2	84	78	7	21	6	198
Milwaukee	10	540	384	63	84	94	1,175
Northeastern	0	252	200	39	89	12	592
Northern	0	139	95	14	39	10	297
Southern	2	351	226	87	211	33	910
Western	0	261	153	18	66	11	509
Total	14	1,627	1,136	228	510	166	3,681



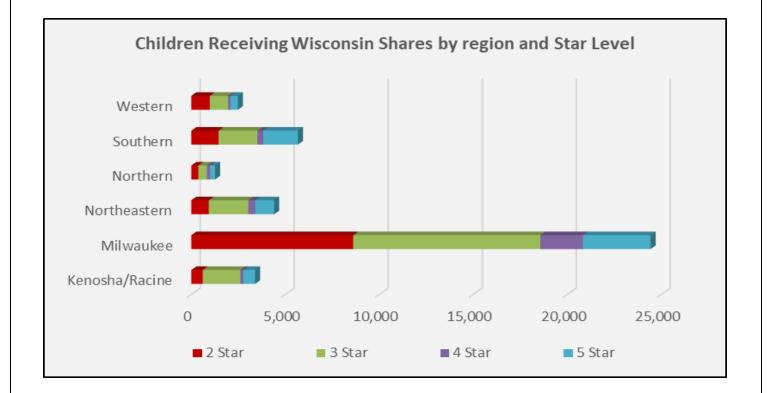




★ Rating and Wisconsin Shares Data

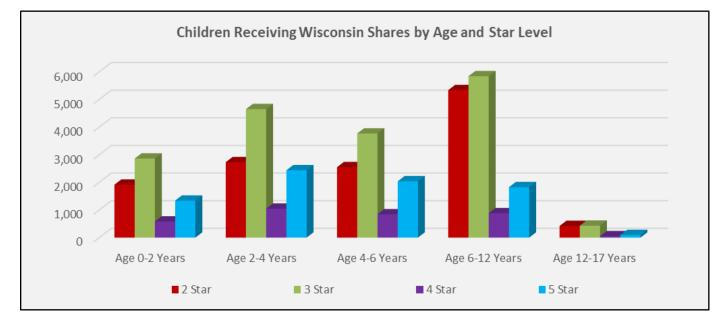
In January, the total number of programs currently rated was 3,515. There were an additional 166 programs with pending ratings. There were 2,797 programs with open Wisconsin Shares authorizations when the data was run for this report. There were 41,629 children receiving Wisconsin Shares as shown by region, age, and star level.

	2 Star	3 Star	4 Star	5 Star	Total
Kenosha/Racine	605	2,002	154	630	3,391
Milwaukee	8,611	9,948	2,275	3,594	24,428
Northeastern	926	2,107	366	1,005	4,404
Northern	374	456	168	265	1,263
Southern	1,445	2,064	318	1,842	5,669
Western	984	972	124	394	2,474
Total	12,945	17,549	3,405	7,730	41,629



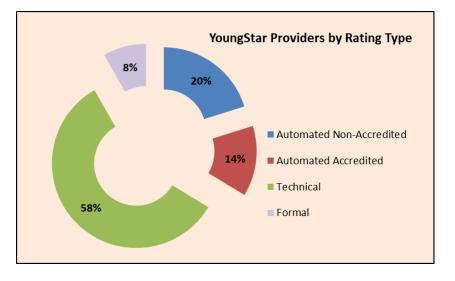


	2 Star	3 Star	4 Star	5 Star	Total
Age 0-2 Years	1,914	2,861	583	1,338	6,696
Age 2-4 Years	2,728	4,650	1,046	2,437	10,861
Age 4-6 Years	2,547	3,767	843	2,037	9,194
Age 6-12 Years	5,336	5,841	883	1,825	13,885
Age 12-17 Years	420	430	50	93	993
Total	12,945	17,549	3,405	7,730	41,629



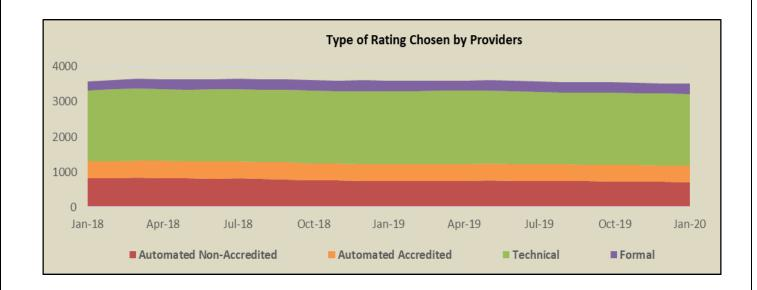
Rating History and Composition:

The composition of currently rated programs is shown below for January.

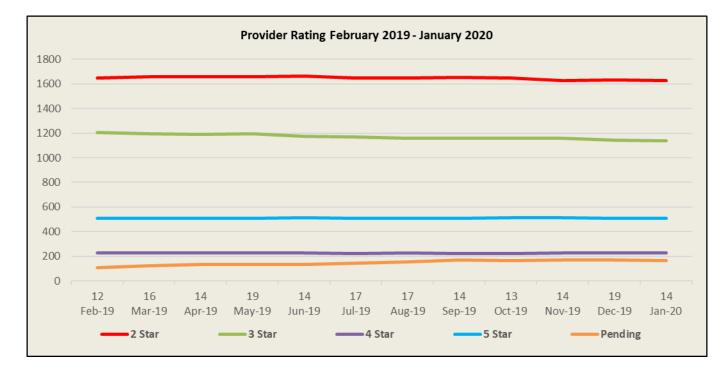




The graph below shows the movement in rating type chosen by providers over the past three years.



The graph below shows movement in rating levels for providers over the past year.

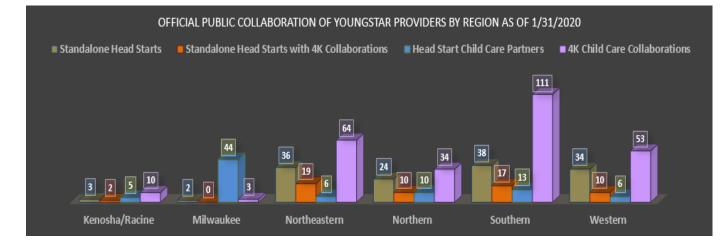


Please see <u>https://dcf.wisconsin.gov/youngstar/program/impact</u> for more details. Data as of 1/31/2020

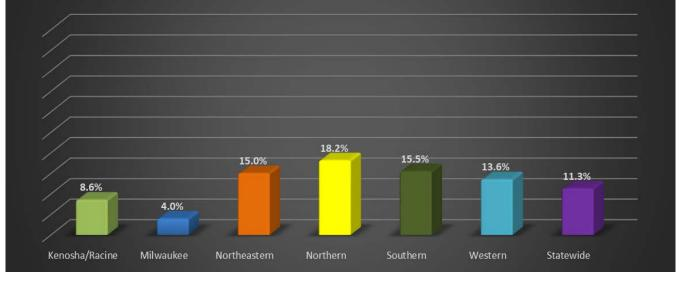


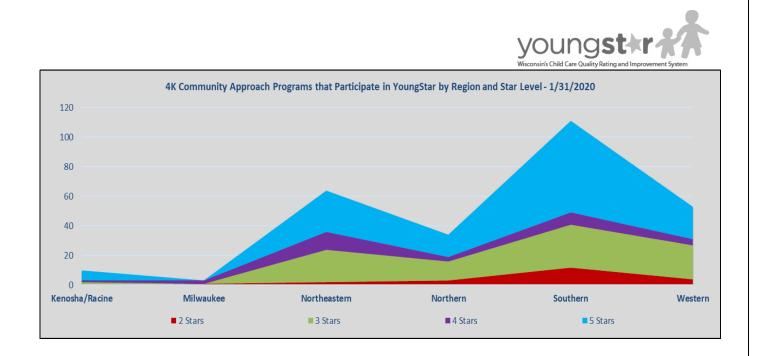
YoungStar Data on Partnerships as of 1/31/2020:

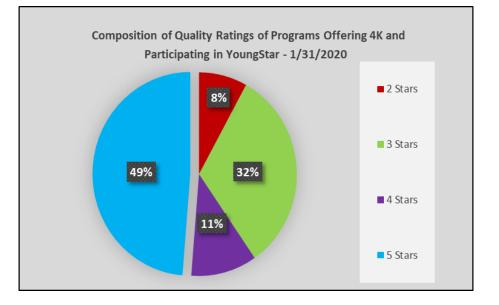
Region	Standalone Head Starts	Standalone Head Starts with 4K Collaborations	Head Start Child Care Partners	4K Child Care Collaborations	YoungStar Providers
Kenosha/Racine	3	2	5	10	198
Milwaukee	2	0	44	3	1175
Northeastern	36	19	6	64	592
Northern	24	10	10	34	297
Southern	38	17	13	111	910
Western	34	10	6	53	509
Total	137	58	84	275	3681



Percentage of YoungStar Programs with Collaborations by Region 1/31/2020







The Head Start/4K Child Care Collaboration information is based on returned surveys and all programs may not be included.