

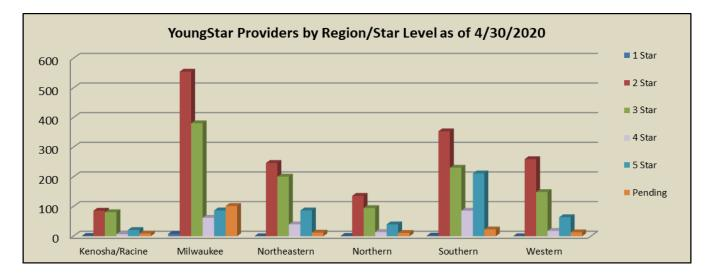
Narrative of Monthly Report *April 2020*

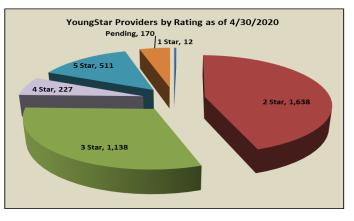
For the month of April, the following are notable YoungStar statistics.

★ Participation and Rating Composition:

We currently have 3,696 programs participating in YoungStar. This is a decrease of 4 programs as compared to March. The chart and graph below show the rating composition by region for the current month.

	1 Star	2 Star	3 Star	4 Star	5 Star	Pending	TOTAL
Kenosha/Racine	1	86	81	7	21	9	205
Milwaukee	8	555	381	62	87	102	1,195
Northeastern	0	247	201	40	87	12	587
Northern	1	136	95	14	40	11	297
Southern	2	354	231	86	212	23	908
Western	0	260	149	18	64	13	504
Total	12	1,638	1,138	227	511	170	3,696



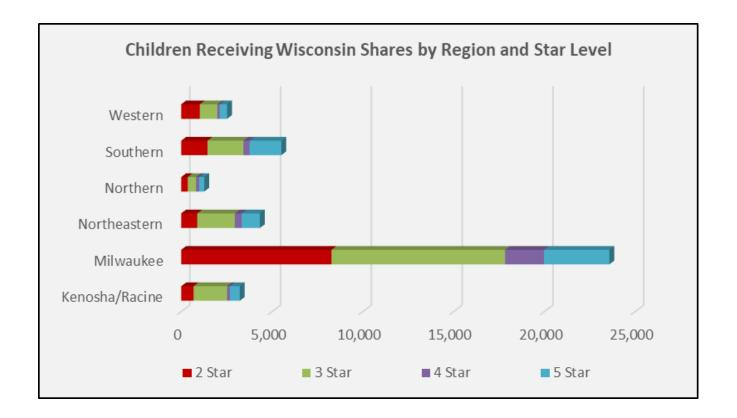




★ Rating and Wisconsin Shares Data

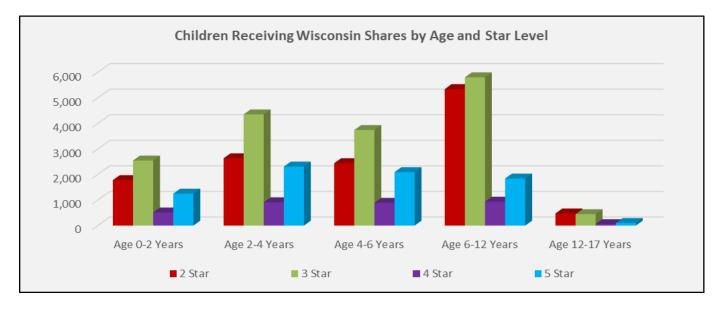
In April, the total number of programs currently rated was 3,526. There were an additional 170 programs with pending ratings. There were 2,798 programs with open Wisconsin Shares authorizations when the data was run for this report. There were 40,447 children receiving Wisconsin Shares as shown by region, age, and star level.

	2 Star	3 Star	4 Star	5 Star	Total
Kenosha/Racine	682	1,844	155	543	3,224
Milwaukee	8,274	9,564	2,143	3,601	23,582
Northeastern	879	2,071	379	1,005	4,334
Northern	361	454	169	285	1,269
Southern	1,445	1,982	337	1,747	5,511
Western	1,024	967	127	409	2,527
Total	12,665	16,882	3,310	7,590	40,447



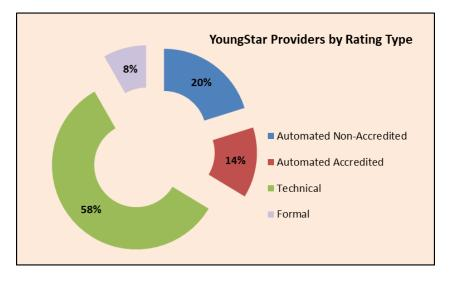


	2 Star	3 Star	4 Star	5 Star	Total
Age 0-2 Years	1,779	2,544	514	1,249	6,086
Age 2-4 Years	2,632	4,351	912	2,309	10,204
Age 4-6 Years	2,440	3,739	891	2,091	9,161
Age 6-12 Years	5,341	5,801	935	1,841	13,918
Age 12-17 Years	473	447	58	100	1,078
Total	12,665	16,882	3,310	7,590	40,447



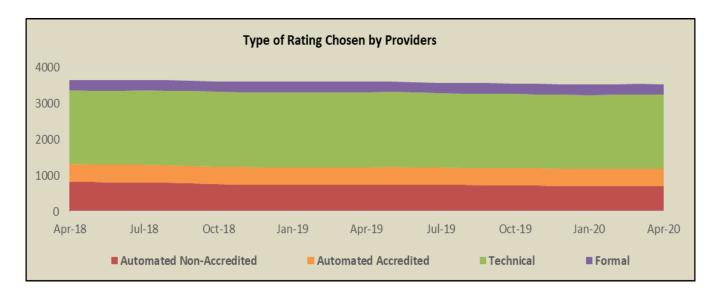
Rating History and Composition:

The composition of currently rated programs is shown below for April.

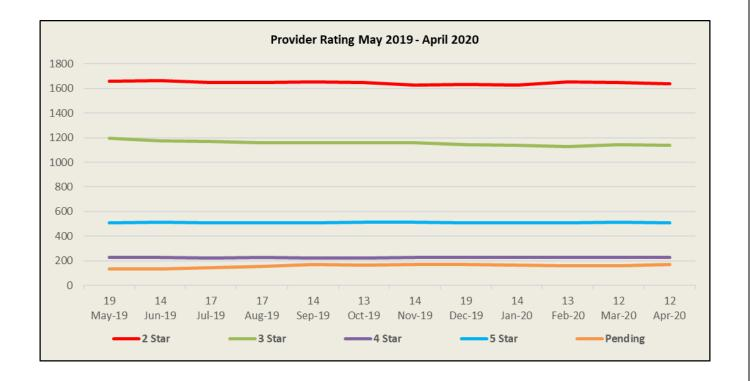




The graph below shows the movement in rating type chosen by providers over the past two years.



The graph below shows movement in rating levels for providers over the past year.

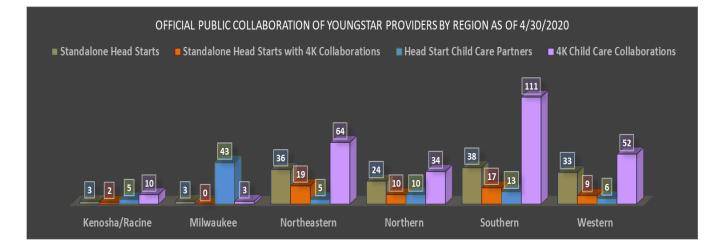


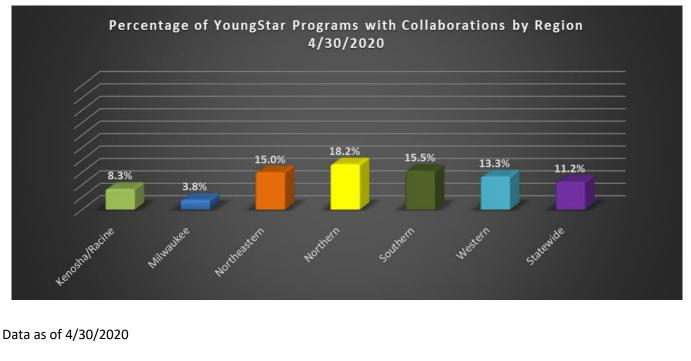
Please see <u>https://dcf.wisconsin.gov/youngstar/program/impact</u> for more details.



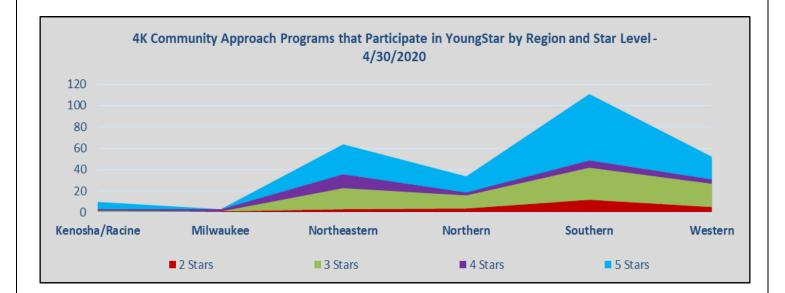
YoungStar Data on Partnerships as of 4/30/2020:

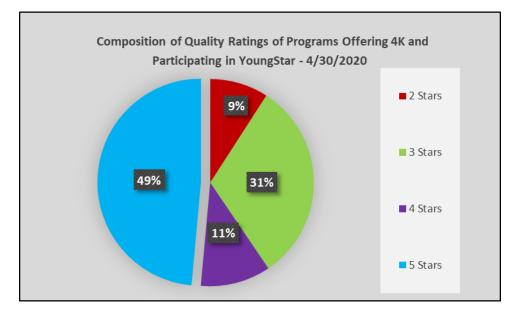
		Standalone Head			
	Standalone Head	Starts with 4K	Head Start Child	4K Child Care	
Region	Starts	Collaborations	Care Partners	Collaborations	YoungStar Providers
Kenosha/Racine	3	2	5	10	205
Milwaukee	3	0	43	3	1195
Northeastern	36	19	5	64	587
Northern	24	10	10	34	297
Southern	38	17	13	111	908
Western	33	9	6	52	504
Total	137	57	82	274	3696











The Head Start/4K Child Care Collaboration information is based on returned surveys and all programs may not be included.