

## Narrative of Monthly Report March 2015

For the month of March, the following are notable YoungStar statistics.

## **★** Participation

We currently have 4,264 programs participating in YoungStar. This is a decrease of 40 programs from February.

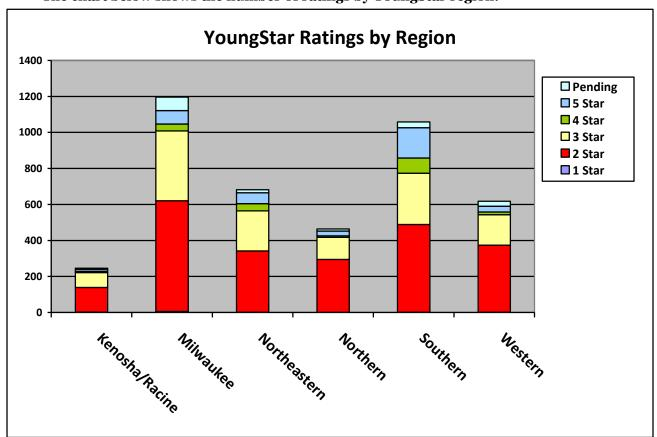
## **★** Technical Assistance and Technical Rating Visits

In March, YoungStar staff made 1,189 individual technical assistance visits. This brings the total for technical assistance visits to 36,242 visits. For March, 218 technical rating visits were completed. The total number of technical rating visits is 8,696.

## **★** Ratings

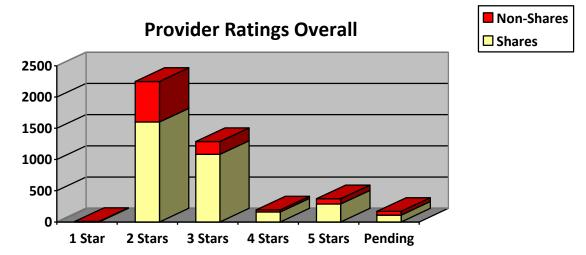
In March, the total number of programs currently rated was 4,094. Of those, 3,130 had an open Wisconsin Shares authorization when the data was run for this report.

The chart below shows the number of ratings by YoungStar region.

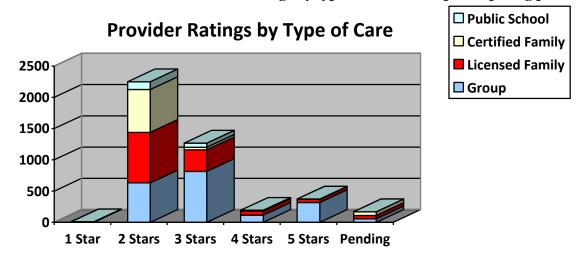




The chart below shows the number of ratings for Shares and non-Shares providers.



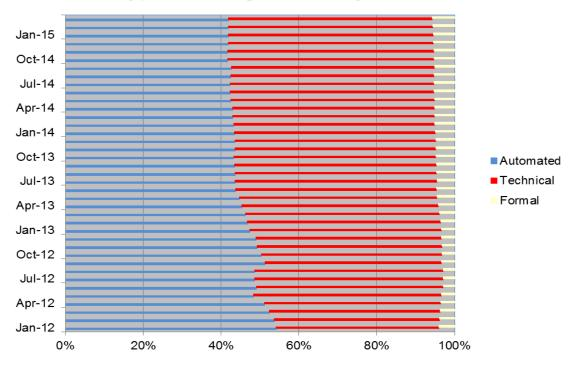
The chart below shows the number of ratings by type of care for all participating providers.





The chart below shows the type of rating chosen by providers.

Type of Rating Chosen by Providers



This chart shows the progression of provider ratings over the last year.

Provider Ratings March 2014 - March 2015

