

Narrative of Monthly Report

February 2015

For the month of February, the following are notable YoungStar statistics.

★ Participation

We currently have 4,304 programs participating in YoungStar. This is a decrease of 24 programs from January.

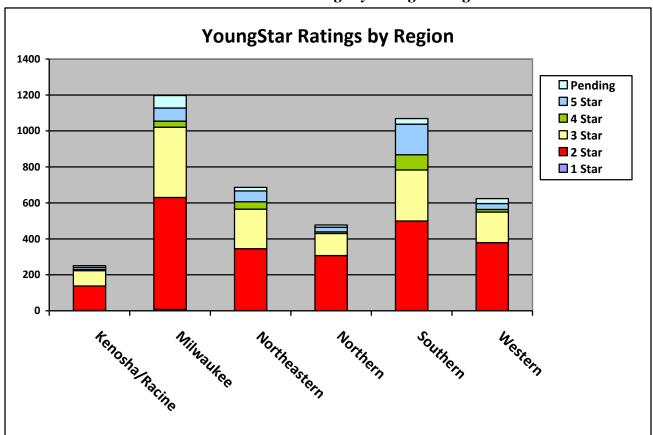
★ Technical Assistance and Technical Rating Visits

In February, YoungStar staff made 985 individual technical assistance visits. This brings the total for technical assistance visits to 35,053 visits. For February, 194 technical rating visits were completed. The total number of technical rating visits is 8,478.

* Ratings

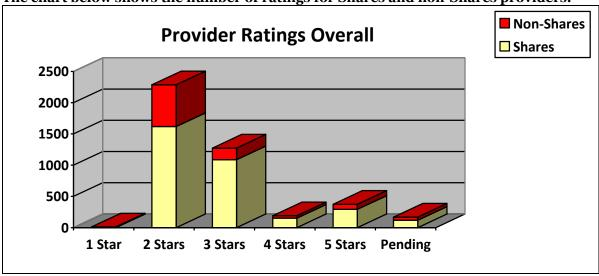
In February, the total number of programs currently rated was 4,304. Of those, 3,227 had an open Wisconsin Shares authorization when the data was run for this report.

The chart below shows the number of ratings by YoungStar region.

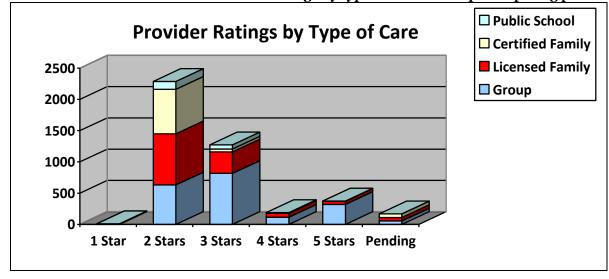




The chart below shows the number of ratings for Shares and non-Shares providers.

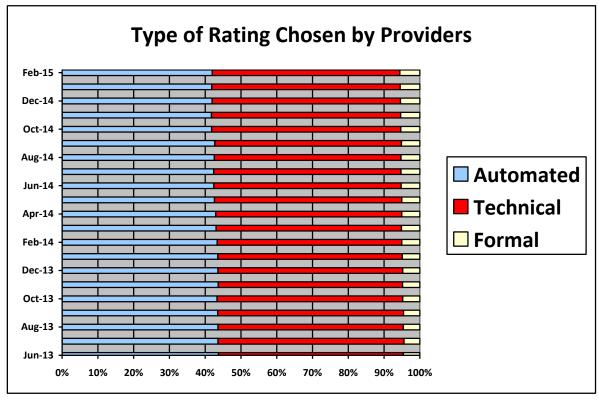


The chart below shows the number of ratings by type of care for all participating providers.





The chart below shows the type of rating chosen by providers.



This chart shows the progression of provider ratings over the last year.

