

Narrative of Monthly Report June 2014

For the month of June, the following are notable YoungStar statistics.

* Participation

We currently have 4,504 programs participating in YoungStar. This is a decrease of 12 programs from May.

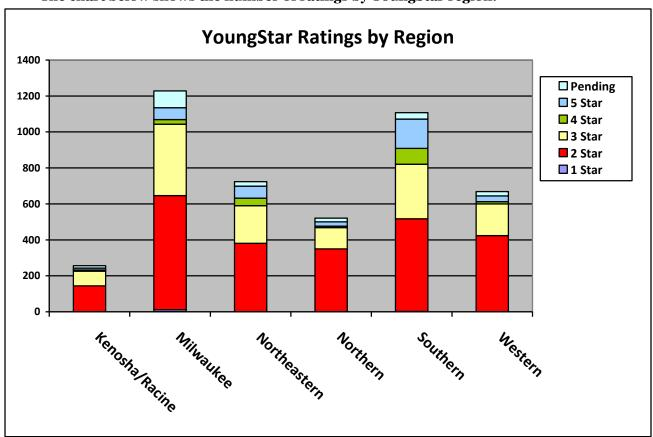
★ Technical Assistance and Technical Rating Visits

In June, YoungStar staff made 870 individual technical assistance visits. This brings the total for technical assistance visits to 28,441 visits. For June, 248 technical rating visits were completed. The total number of technical rating visits is 7,169.

* Ratings

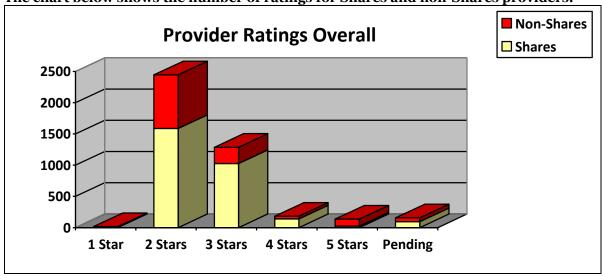
In June, the total number of programs rated to date was 4,504. Of those, 3,005 had an open Wisconsin Shares authorization when the data was run for this report.

The chart below shows the number of ratings by YoungStar region.

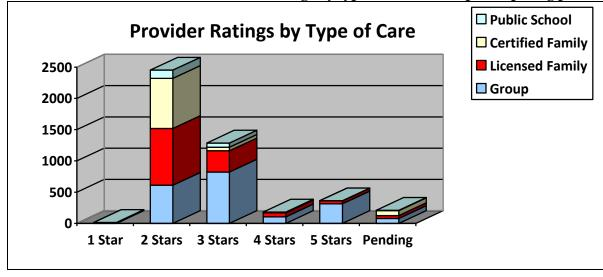




The chart below shows the number of ratings for Shares and non-Shares providers.



The chart below shows the number of ratings by type of care for all participating providers.





The chart below shows the type of rating chosen by providers.

