

# Narrative of Monthly Report

June 2013

For the month of June, the following are notable YoungStar statistics.

## **\*** Participation

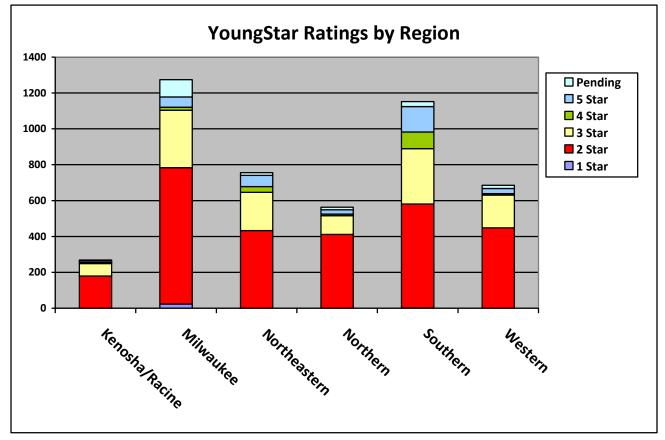
We currently have 4,695 programs participating in YoungStar. This is a decrease of of 37 programs from May.

## **\*** Technical Assistance and Technical Rating Visits

In June, YoungStar staff made 750 individual technical assistance visits. This brings the total for technical assistance visits to 18,491 visits. For June, 161 technical rating visits were completed. The total number of technical rating visits is 4,927.

### ★ Ratings

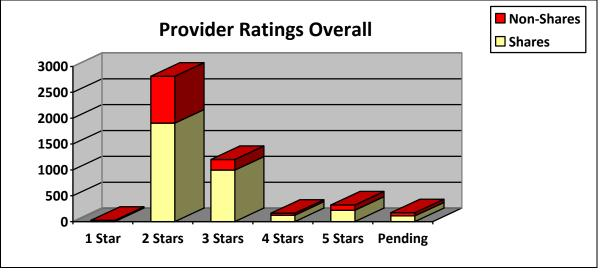
In June, the total number of programs rated to date was 4,522. Of those, 3,243 had an open Wisconsin Shares authorization when the data was run for this report.



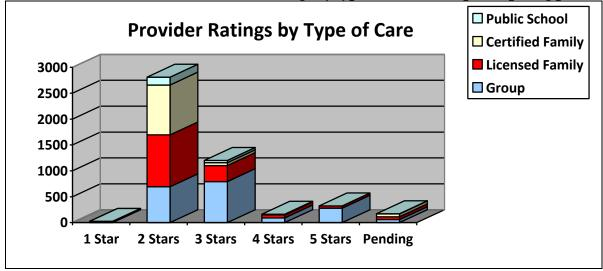
#### The chart below shows the number of ratings by YoungStar region.



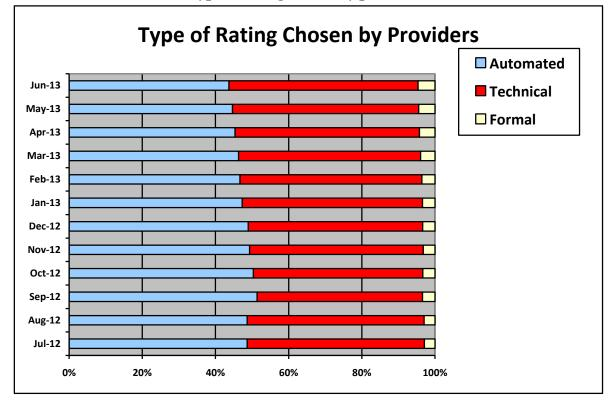




The chart below shows the number of ratings by type of care for all participating providers.







The chart below shows the type of rating chosen by providers.



