

Narrative of Monthly Report

December 2013

For the month of December, the following are notable YoungStar statistics.

* Participation

We currently have 4,593 programs participating in YoungStar. This is a decrease of 25 programs from November.

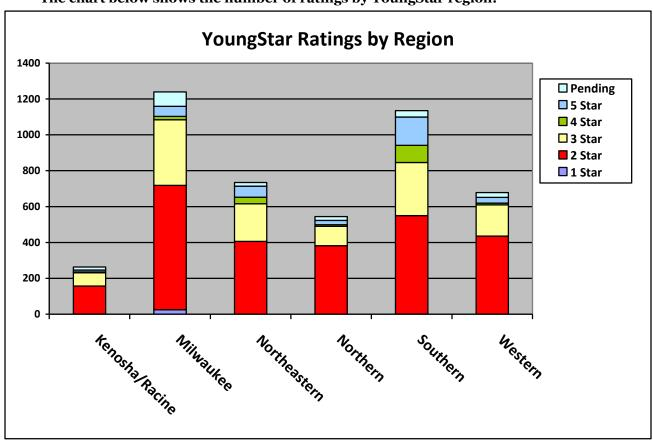
★ Technical Assistance and Technical Rating Visits

In December, YoungStar staff made 797 individual technical assistance visits. This brings the total for technical assistance visits to 23,189 visits. For December, 252 technical rating visits were completed. The total number of technical rating visits is 6,008.

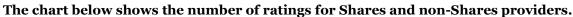
* Ratings

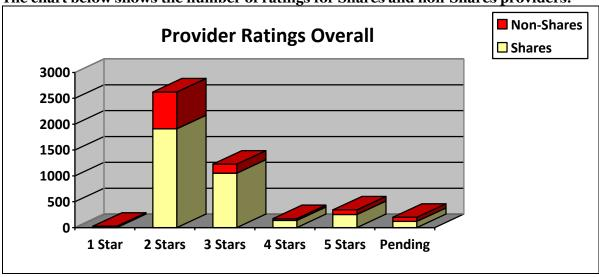
In December, the total number of programs rated to date was 4,392. Of those, 3,354 had an open Wisconsin Shares authorization when the data was run for this report.

The chart below shows the number of ratings by YoungStar region.

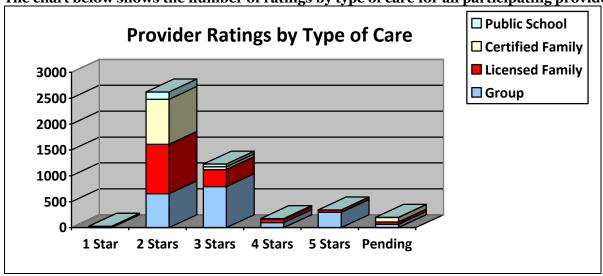








The chart below shows the number of ratings by type of care for all participating providers.





The chart below shows the type of rating chosen by providers.

